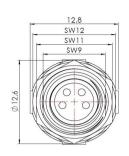
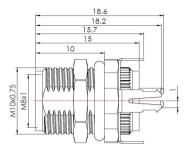


M8 A-Coding, Female flange with PCB 180°, rear-mounted















Typecode M08A04FBRB1P1001 ID 1009010000024

Technical Data

Connector A	
Connector	M8, Female, A-Coding
Number of Pins	4-Pin
Contacts	Brass, Gold-plated
Flange housing	Brass, Nickel-plated
Contact Carriers	PA
Seal	NBR
Protection Class	IP67, Only in screwed condition
Mechanical lifespan	≥ 100 Mating cycles
Pollution degree	III
Locking mode	M8 x 1
Connection mode	PCB 180°
Screw-in thread	$M10 \times 0.75$
Standard	RoHS

Electrical properties at +20 °C	
Rated Voltage	60 V d.c
Rated current	4 A
Test Voltage	800 V
Insulation resistance	\leq 3 m Ω
Contact resistance	≥ 100 MΩ

Mechanical and chemical properties Ambient temperature range (stationary) $-40 \, ^{\circ}\text{C} \, \cdots \, 85 \, ^{\circ}\text{C}$

Commercial data	
Weight	g
Country of origin	CN
Packaging unit	1 pc

Features

- M8, Female, 4-Pin
- PCB 180°, rear-mounted
- Protection Class: IP67
- RoHS-compliant

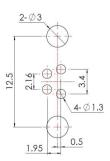
Contact assignment



Through bore



PCB Layout



^{*} Please note that the data specified here were design data, and the parameters of product are subject to changes without prior notice. Matters not mentioned herein. Please contact customer service. Please also note that the user is responsible for validating functionality, conformity with applicable laws and directives, as well as for the electrical safety in the particular application.